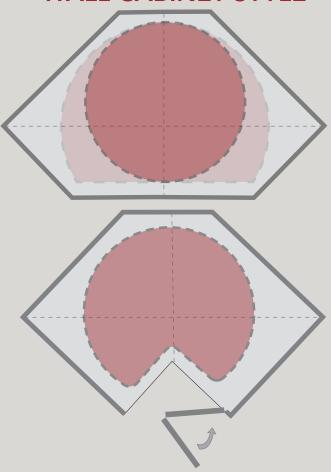
# **CORNER WALL CABINET**

## ARE YOU CHOOSING THE CORRECT LAZY SUSAN?

MAKE SURE TO CORRECTLY MEASURE YOUR CABINET (INSIDE DIMENSIONS)

## **WALL CABINET STYLE**





NOTE: Kidney shape lazy susans do not have doors atrtached. (see pie cut lazy susan)

Please be sure you are choosing the correct product. Wall cabinets come in many different widths and heights. Please see installation instructions for more details on proper measuring.

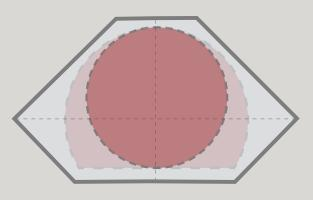


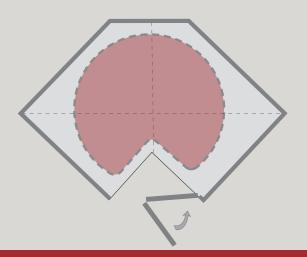
## **BASE CABINET**

## ARE YOU CHOOSING THE CORRECT LAZY SUSAN?

MAKE SURE TO CORRECTLY MEASURE YOUR CABINET (INSIDE DIMENSIONS)

#### **BASE CABINET STYLE**







NOTE: Kidney shape lazy susans do not have doors atrtached. (see pie cut lazy susan)

Please be sure you are choosing the correct product. Base cabinets come in many different widths and heights. Please see installation instructions for more details on proper measuring.

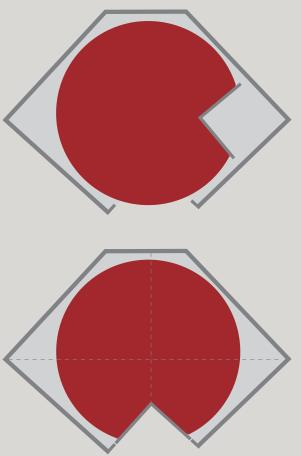


## **BASE CABINET**

# ARE YOU CHOOSING THE CORRECT LAZY SUSAN?

MAKE SURE TO CORRECTLY MEASURE YOUR CABINET (INSIDE DIMENSIONS)

## **BASE CABINET STYLE (PIE CUT Only)**



## **MUST BE ATTACHED TO DOORS**



Please be sure you are choosing the correct product. Base cabinets come in many different widths and heights. Please see installation instructions for more details on proper measuring.

